CZT

SPECIFICATION FOR APPROVAL

| CUSTOMER_ | | | | | |
|-----------------------|---------------------------------|---------------|--|--|--|
| CUSTOMER'S PART NOREV | | | | | |
| DESCRIPTION | NRJ45 ICM (1000 | Base-T 2Port) | | | |
| CZT'S PART N | JDD2122700 | 001 REV. A | | | |
| ISSUE NO | | | | | |
| ISSUE DATE | SEP.22,2020 | | | | |
| | □APPROVED UNDER THE CONDITIONS: | □REJECTED: | | | |

SuZhou Yihua Communicated Connector Co., Ltd.

Add: No.1558, Linhu East Road, Foho New&Hi-tech industrial Development Zone,

Wujiang, Jiangsu, P.R.C.

TEL:+86-512-82078810 FAX:+86-512-82078858

DongGuan Yizhao Electronic Co., Ltd.

Add: Yihua Holdings Industrial park, Cuntou district, Hu'men Town,

Dongguan, Guangdong, P.R.C.

TEL:+86-769-8624 0111 FAX:+86-769-8624 0238

Note:

- 1. This specification is the proprietary of Yihua Communicated Connector Co., Ltd. and is not allowed to be revealed to third party without any written approval.
- 2. This specification is valid within 1 year before approval, and for any updated specification information required, please contact with CZT's sales window before order releases.

SPECIFICATION FOR APPROVAL

2. Revision Change Record

| Customer Part No.: CZT Part No.: JDD212270001 | | | | | | ev.: A |
|--|----------------------------------|--------------|-----------|----------|-----|---------------|
| Part | Name: RJ45 ICM(1000Base-T 2Port) | | | | | RoHS |
| Rev | Description | Drawn | Designed | Approv | ved | Issue Date |
| A | Specification issued | ChenLingjuar | SunWenqun | Topup.Li | iu | APR.22 20 |
| | | | | | | |
| | | | | | | |
| | | | | | | |
| | | | | | | |
| | | | | | | |
| | | | | | | |
| | | | | | | |
| | | | | | | |
| | | | | | | |
| | | | | | | |
| | | | | | | |
| | | | | | | |
| | | | | | | |
| | | | | | | |
| | | | | | | |
| | | | | | | |
| | | | | | | |
| | | | | | | |
| | | | | | | |
| | | | | | | |
| | | | | | | |
| | | | | | | |
| | | | | | | |
| | | | | | | |

SPECIFICATION FOR APPROVAL

Customer Part No.:

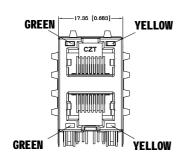
CZT Part No.: JDD212270001

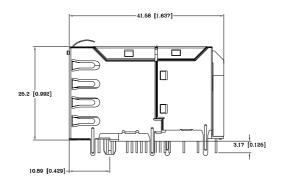
Part Name: RJ45 ICM(1000Base-T 2Port)

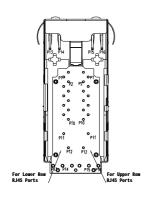
Rev.: A

4. Mechanical Dimension and Notes:

4-1. Mechanical Dimension:







Unless otherwise specified, all dimensions tolerances is ± 0.254 / 0.010.

4-2. Notes:

1.CONNECTOR MATERIAL:

HOUISING:THERMOPLASTIC BLACK UL94 V-0

SHIELD: Brass

SHIELD PLATING:NICKEL

CONTACT: PHOSPHOR BRONZE

CONTACT PLATING: GOLD, 30 MICRO-INCHS MIN IN CONTACT AREA

2.PIN NOT ELECTRICALLY CONNECTED MAYBE OMITTED SEE ELECTRICAL DRAWING FOR OMITTED PINS

- 3.RJ45 CAVITIES CONFORM TO FCC RULES AND REGULATION PART 68.
- 4.THE PART IS RECOMMENDED FOR WAVE SOLDERING PROCESS PEAK SOLDERING

TEMPERATURE IS 260° C MAX, 10 SECS MAX

- 5.0PERATING TEMPERATURE T=-40° C TO +85° C.
- 6.STORAGE TEMPERATURE T=-40° C TO +85° C.

| LED SPECIFICATION | | | | | | | | |
|-------------------|------------|-----------------|----------------|------|--|--|--|--|
| STANDARD LED | WAVELENGTH | Forward Current | Forward V(max) | TYP | | | | |
| GREEN | 565nm | 20 mA | 2.4V | 2.2V | | | | |
| YELLOW | 590nm | 20 mA | 2.5V | 2.1V | | | | |

| Drawn by | Designed by | Approved by |
|----------|-------------|-------------|
| | SunWenQun | Topup.Liu |

SPECIFICATION FOR APPROVAL

Customer Part No.:

CZT Part No.: JDD212270001

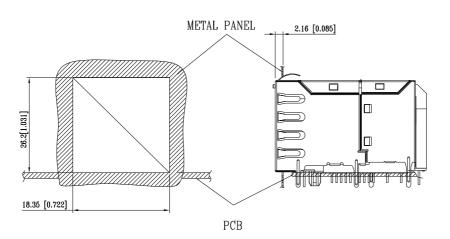
Part Name: RJ45 ICM(1000Base-T 2Port)

Rev.: A

5. Label and Recommended PWB Layout and Suggested Panel Opening: 5-1. Label:



5-2. Suggested Panel Opening:



UNIT: mm / inch

Tolerances: ±0.10 / 0.004

REFERENCE ONLY

SPECIFICATION FOR APPROVAL

Customer Part No.:

CZT Part No.: JDD212270001


Part Name: RJ45 ICM(1000Base-T 2Port)

Rev.: A

5. Label and Recommended PWB Layout and Suggested Panel Opening: 5-1. Label:



5-2. Suggested Panel Opening:



UNIT: mm / inch

Tolerances: ±0.10 / 0.004

REFERENCE ONLY

SPECIFICATION FOR APPROVAL

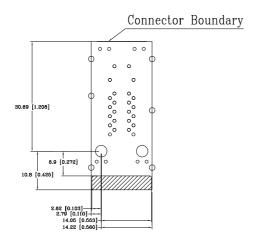
Customer Part No.:

CZT Part No.: JDD212270001

Part Name: RJ45 ICM(1000Base-T 2Port)

Rev.: A

5-3. Keep-Out Area (Component Side View):

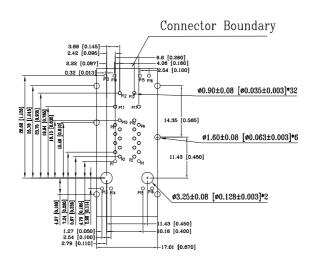


Plug-in side

UNIT: mm / inch

Tolerances: $\pm 0.10 / 0.004$

5-4. Recommended PWB Layout (Component Side View):



Plug-in side

UNIT: mm / inch

Tolerances: $\pm 0.10 / 0.004$

SPECIFICATION FOR APPROVAL

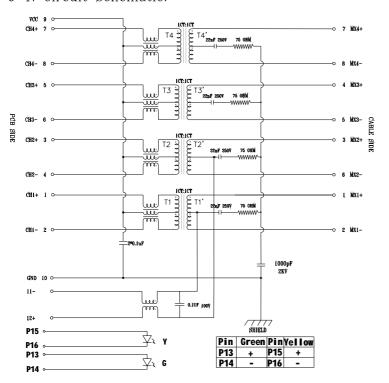
Customer Part No.:

CZT Part No.: JDD212270001

Part Name: RJ45 ICM(1000Base-T 2Port)



6. Circuit Schematic and Electronical Specifications: 6-1. Circuit Schematic:



6-2. Electronical Specifications:

1.0 Turn Ratio @100KHz: $(P1\sim P2):(J1\sim J2) = 1:1\pm 5\%$

 $(P3\sim P4):(J3\sim J6) = 1:1\pm 5\%$ $(P5\sim P6):(J4\sim J5) = 1:1\pm 5\%$ $(P7\sim P8):(J7\sim J8) = 1:1\pm 5\%$

2.0 Primary Inductance: 350uH MIN @ 100KHz,0.1V,8mA

120uH MIN @ 100KHz,0.1V,18mA

3.0 DC Resistance: 1.2 OHMS MAX

4.0 Insertion Loss: $1-100 \, \text{MHz}$ $-1.0 \, \text{dB}$ MAX $100-125 \, \text{MHz}$ $-1.2 \, \text{dB}$ MAX

1.5db Mill

5.0 Return Loss: $1-40 \,\mathrm{MHz}$ $-16 \,\mathrm{dB}$ MIN

40-60MHz -12dB MIN 60-80MHz -10dB MIN 80-100MHz -8dB MIN

6.0 Cross Talk: 1-100MHz -30dB MIN

7.0 COMMON TO COMMON MODE ATTENUATION: 1-100MHz -30dB MIN

8.0 Isolation: PHY Side to Line Side: 1200VDC

9.0 DC CURRENT/VOLTAGE RATING-PSE PINS: 720mA @57V(CONTINUOUS)